

APPLICATION NOTE

# SOLA iQ Trace Analyzer

Analyzer in reforming and isomerization

### Keywords

- Thermo Scientific<sup>™</sup>
  SOLA iQ Trace analyzer
- Isomerization
- Reforming
- Sulfur

### Introduction

Isomerization and reforming are important processes that occur during petroleum refining. Each of these processes employ catalysts. The total sulfur content of reforming and isomerization feeds is typically controlled to less than 0.5 ppm to prevent catalyst poisoning. Catalyst poisoning is known to reduce the product yields for reforming and isomerization processes. Online measurement of total sulfur in reforming and isomerization feeds provides the information necessary to prevent catalyst poisoning, thereby, ensuring maximum product yield and optimum product quality. The Thermo Scientific SOLA iQ Trace analyzer provides reliable online total sulfur measurements by pulsed ultraviolet fluorescence (PUVF) with detection limits as low as 25 ppb.



The Thermo Scientific SOLA iQ Trace analyzer with sulfur detection limits as low as 25 parts per billion (ppb)



### Isomerization

Isomerization processes rearrange straight chain hydrocarbons to branched isomers. One isomerization process utilizes a n-butane rich feedstock. In this case, the goal is to convert n-butane to isobutane. The iso-butane is then utilized as a feed component to other refining processes, such as alkylation. Light straight run naphtha is a typical feedstock for a common isomerization process. Variations of this isomerization process include benzene hydrogenation capability to meet reformulated gasoline specifications. All isomerization feeds are desulfurized to prevent catalyst poisoning. Isomerization of light straight run naphtha results in a valuable, high octane, low sulfur, gasoline blend component.<sup>1</sup> Figure 1 shows the typical location of a SOLA iQ Trace analyzer in the isomerization process.

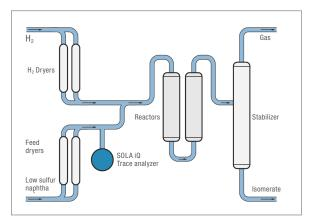


Figure 1. Location of SOLA iQ Trace analyzer in Isomerisation Process



### Reforming

Catalytic reforming of naphtha boiling range hydrocarbons, typically C5 to C21 paraffins, naphthenes, and aromatics, is used to produce aromatic intermediates for the petrochemical feedstocks and high octane, low sulfur, components for the gasoline pool. Normally rich in paraffins and naphthenes, feedstocks undergo a variety of mainly endothermic conversion processes. These processes include "dehydrogenation of naphthenes to aromatics, dehydrocyclization of paraffins, isomerization of paraffins and naphthenes, dealkylation of alkylaromatics, hydrocracking of paraffins to light hydrocarbons and formation of coke."<sup>2</sup> Hydrogen produced in the reforming process is increasingly valuable as refiners work to satisfy the increased hydrogen demand of clean fuel production processes. Figure 2 illustrates the typical location of a SOLA iQ Trace analyzer during reforming.

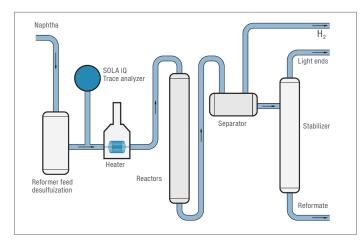


Figure 2. Location of the SOLA iQ Trace analyzer in Reforming Process

### The value of online total sulfur measurements

Sulfur in the isomerization feedstock is undesirable because it reduces the activity of the isomerization catalyst by forming metal sulfides.<sup>1</sup> Metal sulfides ultimately reduce the amount of active metal sites needed for the formation of high octane branched chain C5+ isomers.<sup>3</sup> For one isomerization catalyst at 98% C5+ yields, the presence of 133 ppm sulfur reduces the Research Octane Number (RON) to 77 from the RON of 79 observed with no sulfur in the feedstock.<sup>4</sup> Though the formation of metal sulfides is reversible, catalyst regeneration time represents lost production. The sensitivity of reforming catalysts to the adverse effects of sulfur exposure is well known.<sup>5,6,7</sup> Exposure of reforming catalysts to sulfur will generally require higher operating temperatures to maintain the desired product octane number. Sulfur poisoning of reforming catalysts can also reduce C5+ (the valuable gasoline blend component) and H<sub>2</sub> yields.

Exposure of reforming and isomerization catalysts to sulfur results in the reduction of isomerate octane number, higher energy use to maintain reformate octane, the reduction of reforming H<sub>2</sub> yields and reduction of desired product yields. Isomerate, the reformate and alkylate are examples of low sulfur, high octane gasoline blend components used to blend with higher sulfur blend components, such as FCC naphtha. Isomerate, reformate and alkylate are increasingly valuable as refiners struggle to economically comply with low sulfur motor fuel regulations. The economic production of isomerate, reformate and alkylate contribute to the economic production of clean fuels. The SOLA iQ Trace total sulfur analyzer is one tool refiners can use to ensure that isomerization and reforming processes produce maximum product yield and optimum product quality.

### SOLA iQ Trace analyzer repeatability and accuracy

The repeatability and linearity of SOLA iQ Trace analyzer total sulfur measurements were verified with a range of synthetic standards of thiophene in iso-octane with Heliox as the carrier gas. Two standards, 0.04 ppm/wt and 2 ppm/wt, were obtained directly from a vendor. Intermediate concentrations were gravimetrically prepared by mass dilution at an independent commercial laboratory. The nominal concentrations for the five standards were 0.04 ppm, 0.5 ppm, 1.0 ppm, 1.5 ppm and 2.0 ppm.

Table 1 shows the nominal and actual concentrations of the five standards.

Nominal ppm/wt	Actual ppm/wt
2	2
1.5	1.5559
1	1.0200
0.5	0.5152
0.04	0.04

### Table 1. Comparison of nominal and actual sampleconcentrations

The system was first calibrated over a 0 -2 ppm/wt range using the 0.04 ppm/wt standard as the Low Calibration Value, and the 2 ppm/wt standard as the High Calibration Value. Sample loop volume for each standard was 1 microliter, injection time was 30 seconds. Each standard was run for 2 hours. In addition, a five hour run was performed on the 0.04 ppm standard, to establish a Lower Detection Limit (LDL) for SOLA iQ.

### Table 2. SOLA iQ Trace analytical performance on five synthetic standards

		Total Sulfur					
Statistic	0 ppm	0.04 ppm	0.52 ppm	1.02 ppm	1.56 ppm	2.00 ppm	
Average (ppm)	0.0077	0.0362	0.4997	1.0127	1.5559	2.0023	
Standard deviation (ppm)	0.0056	0.0054	0.0061	0.0073	0.0128	0.0132	
Relative error on 2 ppm value	0.28%	0.27%	0.31%	0.37%	0.64%	0.66%	
Number of data points	360	360	360	377	381	360	
Data interval (seconds)	20	20	20	20	20	20	
Lower detection limit (5 hour data)		17.4 ppb					

Figures 3–5 show the two hour runs for the 0.04 ppm, 1.02 ppm and 2 ppm standards. Based on the five hour run on the 0.04 ppm standard, a Lower Detection Limit of 17.4 ppb was determined.

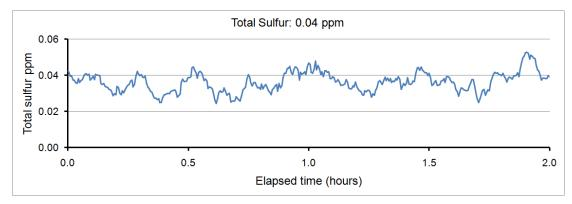
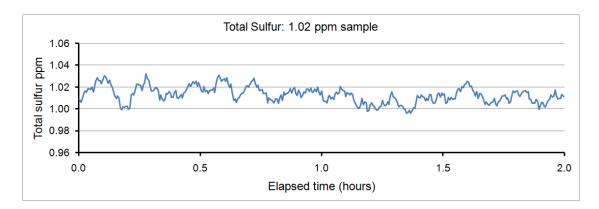


Figure 3. SOLA iQ Trace analytical performance on 0.04 ppm standard over 2 hours





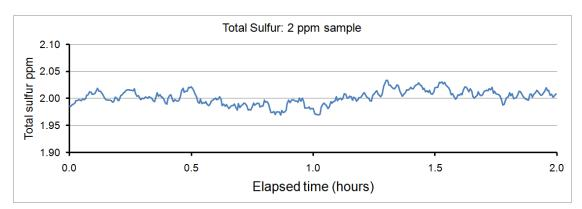


Figure 5. SOLA iQ Trace analytical performance on 2 ppm standard over 2 hours

Figure 6 shows the linearity obtained over the 0–2 ppm range, with a coefficient of determination r2 of 0.999954.

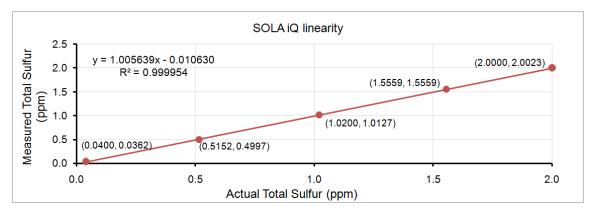


Figure 6. SOLA iQ Trace linearity over 0- 2 ppm range

### Conclusions

The SOLA iQ Trace total sulfur analyser has been proven to report very low concentrations of sulfur in a range of liquid and vapor samples, in refinery isomerization and reforming applications it is able to report sulfur with a limit of detection as low as 25 ppb. The continuous, highly stable and linear measurements of the SOLA iQ Trace enable refiners to identify the presence of poisonous sulfur which may lead to degradation of catalyst performance, resulting in lower product yield, quality and plant profitability.

The SOLA iQ Trace uses the same high performance, high reliability Pulsed UV Fluorescence detection system with high temperature sample combustion as other models of SOLA iQ correlating to ASTM D5453, D7551 & D6667, and ISO 20846 and can be applied to a vast range of liquid and vapor samples.

### References

- Meyers, Robert A., Editor-in-Chief, Handbook of Petroleum Refining Processes, Second Ed., The McGraw-Hill Companies, Inc., N.Y., 1997.
- 2. Russ, Michael R., and Sechrist, Paul A., US Patent 5,614,082.
- 3. Galperin, Leonid, B., US Patent 5,905,181.
- Schmidt, R.J., Weiszmann, J.A., and Johnson, J.A., "Catalyst – Key to Low Cost Isomerization", The Oil and Gas Journal, vol. 83, no. 21, pp. 80, 85-88, 1985.
- Augustine, S.M., Alameddin, G.N., and Sachtler, W.M.H., "The Effect of Re, S, and Cl on the Deactivation of Pt/Y-Al2O3 Reforming Catalyst", Journal of Catalysis, Vol. 115, pp. 217-232, 1989.
- Bartholomew, C.H., Agrawal, P.K., and Katzer, J.R., "Sulfur Poisoning of Metals", Advances in Catalysis, Vol. 31, pp. 135-242, 1982.
- Borgna, A., Garetto, T.F., Monzon, A., and Apestequia, C.R., "Deactivation Model with Residual Activity to Study Thioresistance and Thiotolerance of Naphtha Reforming Catalysts", Journal of Catalysis, Vol. 146, pp. 69-81, 1994

## thermo scientific

### Specifications for the SOLA iQ Trace analyzer

General specifications						
Detector	Pulsed UV Fluorescence (PU	VF) with Pyrolyzer for Total Su	lfur Measurement1			
Measuring range	SOLA iQ Trace Liquid & Vapor: Full scale ranges from 2ppm to 20ppm—single or dual range analyser, consult factory for alternative ranges					
Precision (1x std dev)	SOLA iQ Trace Liquid & Vapor: ≥2ppm ±1% of full scale, two sample injections per minute					
Lower limits of detection	SOLA iQ Trace 1.25% of full s	SOLA iQ Trace 1.25% of full scale or 25ppb (whichever is greater), defined as 3x standard deviation at low level sample				
Linearity	±1% of full scale, two sample	injections per minute				
Response time	Semi-continuous, outputs up	dated every 1 second, typical	y 5-6 minutes to 90% of new value	(application dependant)		
Number of process streams	Single or multiple (up to 4)-stream selector by others, stream control via SOLA iQ pneumatic outputs					
Calibration/validation	Automatic or manual validation, calibration invoked manually or via remote input					
Connectivity						
Analog outputs & inputs	4x 4-20mA outputs, 4x inputs	s (user configurable as 4-20m/	A or 0-5V)			
Serial	4x user configurable RS232 d	or RS485, TCP/IP Ethernet, MC	DDBUS			
Relay & digital outputs	8x relay outputs rated 6A at 2	240VAC, 8x solid state relay ou	tputs rated at 0.2A at 120VAC/VDC	, 12 digital inputs		
Pneumatic outputs	For calibration and sample stream selection					
Graphical User Interface	Front panel mounted 7" color touchscreen user interface to access analyser functions and diagnostic data including sulfur concentrations, oven and furnace temperatures, PMT and lamp voltages, detector flow rate and more.					
	Connect securely from a remote location on your PC or mobile device to access all front panel display functions.					
AutoCONFIG <sup>™</sup> software	Security protected access to all analyzer setup and configuration parameters and all process and diagnostic data. Connect via a standard PC across your Local Area Network. Download 30,000 data records (process and analzer functions), typically up t 24 hours of records (user configurable).					
Utilities						
Ambient temperature	+12°C to +40°C (+54°F to +10	D4°F)				
Analyzer mains power	100 VAC - 240 VAC, 50/60 Hz, 18 amp circuit recommended; 18 amps maximum during warm-up cycle; 7-8 amps once achieving operational temperatures					
Cabinet purge air	Minimum 3.8, maximum 6.9 barg, 180-210 L/min (application dependant), Oil Free, -40°C (-40°F) dew point					
Carrier and combustion gases	Zero Grade Air maximum 5.5 barg 300 ml/min or Heliox (21% Oxygen) for combustion air—consult factory for application specific advice					
Cabinet weights and dime	ensions					
Zone 1 and Div 1 configurations	Height 1420mm (56"), width 610mm (24"), depth 459mm (18") including top mounted purge control unit—consult factory for mounting details.					
Zone 2 and Div 2 configurations	Height 1130mm (45"), width 610mm (24"), depth 459mm (18") purge control unit not fitted—consult factory for mounting details					
Product weight	Approximately 113kg (250lb), typical; with options the estimated weight is 159kg (350lb)					
Approvals						
	ATEX Zone 2, Ex pzc IIC T2/T CSA (W/C & US Mark), Class CSA (W/C & US Mark), Class IEC, Zone 1, Ex db pxb IIC T2/T IEC, Zone 2, Ex pzc IIC T2/T3 Japanese Approval for IEC, Z Japanese Approval for IEC, Z	1, Div. 2, Group B, C, & D, T2/ 2/T3 Gb, using X-Purge and Ba 3 Gc, using Z-Purge and Back- one 1, Ex db pxb IIC T3 Gb, us one 2, Ex pzc IIC T3 Gc, using one 1, Ex db pxb IIC T2 Gb, us	kup Purge (T3, using X-Purge & Back-up Purg (T3, using Z-Purge & Back-up Purge ack-up Purge	e quid systems only) d systems only) quid systems only)		
JSA 17 Forge Parkway franklin, MA 02038 Ph: (713) 272-0404 fax: (713) 272-2273 rders.process.us@thermofisher.com	India Industrial Unit No.101+130, Plot No.C-56/1, TTC Industrial area, MIDC-Turbhe, New Mumbai 400 703, India Ph: +91 82 9199 0337	China 8/F Bldg C of Global Trade Ctr, No.36, North 3rd Ring Road, Dong Cheng District Beijing, China 100013 Ph: +86 10 84193588	<b>Europe</b> Ion Path, Road Three, Winsford, Cheshire CW73GA UK Ph: +44 1606 548700 Fax: +44 1606 548711 sales.epm.uk@thermofisher.com	Construction of the second secon		

info.eid.china@thermofisher.com

Uruguay www.dastecsrl.com.uy



Learn more at thermofisher.com/sulfuranalyzers

INinfo@thermofisher.com